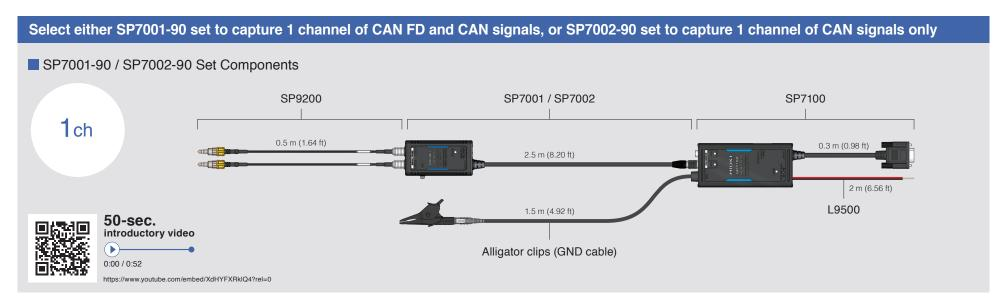
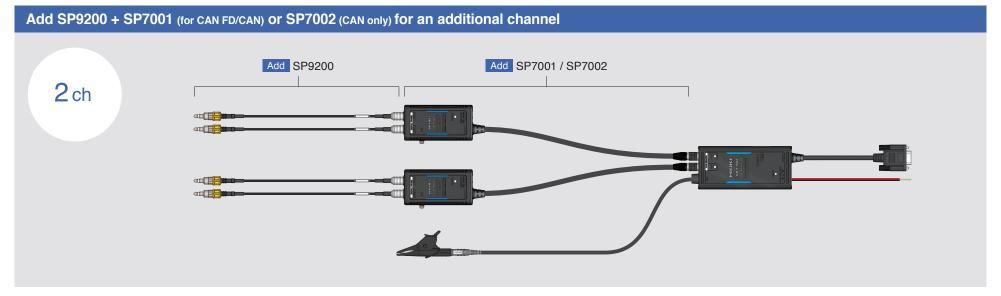


# Non-Contact CAN Sensor System Components

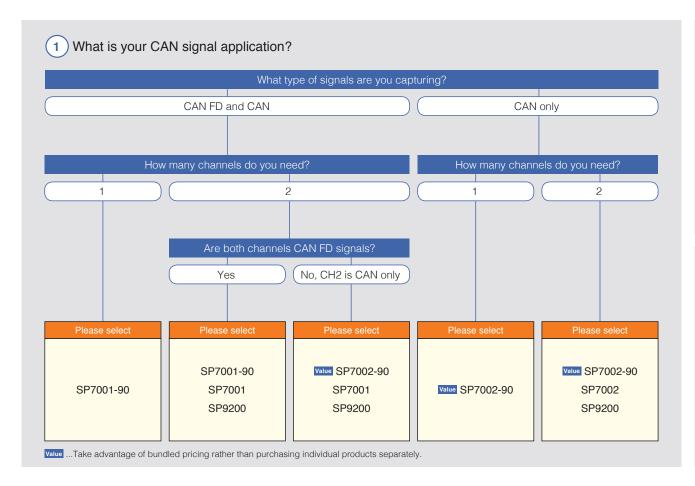


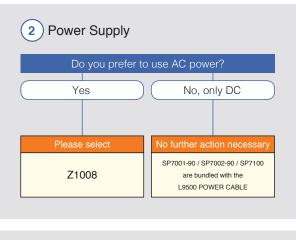


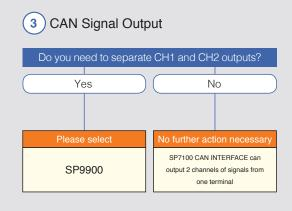


## HIOKI

## Selection Guide







#### **Bundles**





### System components and options



SIGNAL PROBE SP9200 Set of 2



NON-CONTACT
CAN SENSOR
SP7001
For CAN FD / CAN signals



NON-CONTACT CAN SENSOR SP7002 For CAN signals only



CAN INTERFACE SP7100 Includes L9500 and



POWER CABLE L9500 For supplying 12 to 24 V DC



AC Adapter Z1008 For supplying 100 to 240 V AC



SPLIT CABLE SP9900 For branched CH1/CH2 output



CARRYING CASE C1013 Hard case with space for 2 channels