Specification

CardVibro Air 2 Common Specification

Item	Specification
Interface	Wireless LAN: IEEE802.11b/g, In conformity to WiFi 128bit WEP, WPA/WPA2
	Cable USB: USB2.0,
	Visual COM port and Direct Connection
Wireless Communication Mode	Infrastructure Mode
Built-in Memory Capacity	4Mbit×16bank
Power Supply	2 pcs. of AAA battery
Consumption Current	Under measurement (During Use of WiFi): about 150mA
Ambient Temperature	+5°C~+50°C (Guaranteed by attached battery)
Ambient Humidity	30~90% No condensation
Sampling Frequency	Max. 76.8kHz
AD Resolution	16bit
Effective Measuring Frequency	2~20kHz
Operational Tablet OS	Android3.2, Android4.1*only Android OS approved by IMV *Please see IMV website for updated information on usable tablet OS.

▶ CardVibro Air 2 Composition

Symbol	Name	Model
A	Air 2 sensor Unit	VM-2012 (For Standard Type) VM-2012C (For Connector Type)
В	AAA NiMH battery	GP100AAAHCJU2
C	Probe for pickup Contact probe for measurement	VB-2001
D	micro USB cable Use to charge Air 2 sensor unit	USB-M201/BK
E	USB AC adapter Use to charge Air 2 sensor unit	HK-AC001UW
F	Data Management Software Use to manage the measured data on P.C.	DB-2012
G	Equipment Diagnosis Software Detailed diagnosis function to see abnormality, suc	DS-2012Tr th as Unbalance or Miss alignment location
H	Carrying Case To store Air 2 sensor or Tablet PC	B-2012
0	Small size strong magnet To fix the sensor to the measurement spot	MH-202R
J	Long probe To use a long sensor probe. (Length:185mm)	PI-2001
K	Long Cable 3m 10m	CE-2012-3m CE-2012-10m
	Use to extend the pickup cable. Compatible Piezoelectric Acceleration Pickup Accelerometer	to all input pickups. VP-2012A
M	Low Frequency Vibration Measurement Pickup VP-2012PS1 Use measurement of Low Frequency Vibration fixed on the spot by both side adhesiw tape etc. Piezo-resistive type, cable extension 2.5m.	
N	Charge Amplifier Use for the general purpose Piezoelectric Acce A low noise cable between CA-2012 and the	
0	Dedicated holder A holder to fix the Air 2 sensor of connector to	HL-2012 type.
P	Sensor input cable For ICP sensor connection *Please feel free to contact us if you wish to	CC-2012

http://www.imv.co.jp/e

Tokyo Sales Office Koyo-Bldg. F9 ,Hamamatsu-cho,Minato-ku,Tokyo 1050013 Tel. +81-3-3436-3920 Fax. +81-3-3436-3921

Osaka Sales Office 2-6-10 Takejima, Nishiyodogawa-ku, Osaka 5550011 Tel. +81-6-6478-2575 Fax .+81-6-6478-2567

Nagoya Sales Office 106-1,Neura,Ukigai-Cho,Miyoshi-Shi,Aichi 4700207 Tel. +81-5-6135-5188 Fax. +81-5-6136-4460

CardVibro Air 2 **Standard Type** VM-2012



WiFi Portable Vibrometer

Item	Specification
Mass	About 145g
Size	42mm(D) ×40mm(W) ×89mm(H)
Sensor	Piezoelectric Accelerometer
Acc. Frequency Range	10∼10kHz
Vel. Frequency Range	10∼1kHz
Disp. Frequency Range	10~150Hz
Maximum Measurement Acceleration	500m/s ²

Standard Comp	osition			
A Air 2 sensor Unit	B AAA NiMH battery	Probe for pickup	micro USB cable	USB AC adapter



CardVibro Air 2 **Connector Type** VM-2012C



	Specification
Mass	About 130g (without a sensor)
Size	42mm(D) ×40mm(W) ×89mm(H)
Connecting Sensor	Voltage Output Sensor, ICP sensor
Voltage Output Port	-5V、+5V
ICP Port	+24V (2mA)
Voltage Input Port	±2.5V













WiFi Portable Vibrometer



CATCH THE VIBRATION



- Operation with Android Tablet PC/ WiFi Wireless
- ▶ Light and Compact Size
- ► High Speed Signal Response
- ► Low Power Consumption



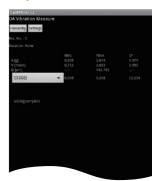


Useful Functions

Simultaneous Measurement

Support of Quick and Easy Measurement

There are many functions to express characteristics of vibration. However, it is necessary for the conventional vibrometers that same point is measured plural times switching objective functions one by one. CardVibro Air 2 which has simultaneous measurement function which can measure Displacement, Velocity and Acceleration. Acceleration Envelope for bearing condition Assessment is also simultaneously measurable by just pressing on the measurement start kev.



Data Saving

Important Basic Function

All data acquired can be saved if the Android tablet PC is compatible to the storage card, such as SD card. Data can be transferred to PC for more efficient handling by using data management software.



Evaluation Function

Evaluation at the site

You may want to make evaluation of condition of the rotational machineries as blowers or motors at the site by just measuring their vibrations. With CardVibro Air 2, such evaluation is possible with the use of the standard for the Vibration Severity ISO-10816 (JIS-B-0906) and the criteria set by the world largest bearing manufacturer SKF and these functions help you make easy and quick judgement.

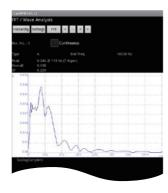




FFT Analysis

For Investigation of Cause of Vibration

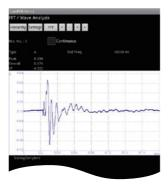
If the measured magnitude of vibration is too large, the cause investigation by FFT is recommended. CardVibro Air 2 is possible to perform Frequency Analysis only by the minimum condition setting. Try fine analysis with 12800 lines on the small body. CardVibro Air2 could be your strong handheld weapon to root out the harmful vibration!



Waveform Observation

For Investigation of Cause of Vibration

Status change of vibration can be known by looking. Maximum 30 minutes of waveform can be recorded.



Monitoring Function

Real-time Monitoring

Almost real-time monitoring of waveform data and FFT is possible



Route Setting Function

The next point to be measured will be displayed as setting.



*Screen are under development, it may be changed

A standard model of New Era emerged changing



► High speed signal communication with WiFi

Measureable in Android OS



Easy

with



Remote measuring with WiFi



Waveform Display Screen *Tablet PC is not included in a standard u







Main Menu Screen

OA value Measurement Screen


Measuring Point Setting Screen

▶ High Speed and Short Time

Time to display data is substantially reduced during OA value measuring. 1 second

10 seconds

10 times faster in signal communication speed



High capacity memory of


High Speed

Signal Response













WiFi Portable Vibrometer





▶ Light and Compact Size









Compact design and fits easily into a breast pocket



► Continuous 6 hour operation with 2 AAA batteries





Rechargeable with USB connection

Cable wired measurement is also possible.



External connector type is compatible to 2 optional pickups.



pickup and piezoelectric velocity pickup

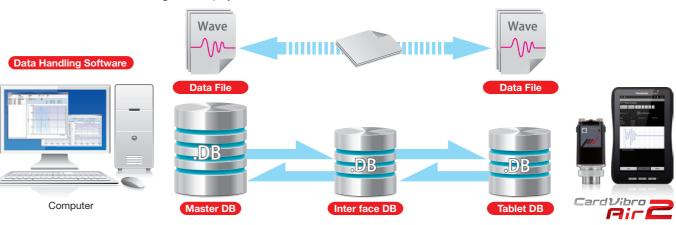
Low frequency vibration measurement

Advanced Software

Data Management Software

▶Feature

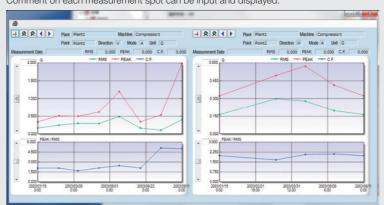
Data Management Software DB-2012 is a software to manage the measured data practically on the P.C. The Data are transferred through USB to P.C. using SQ Lite as data base. With the data acquired by CardVibro Air 2, it is able to manage and display Trend Plots, FFT Plots and Waveform.





Measurement Spots Management

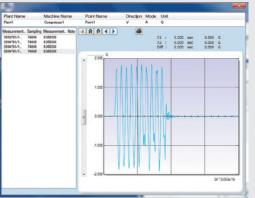
Data are managed for every machinery as generator or pump separately. Comment on each measurement spot can be input and displayed.



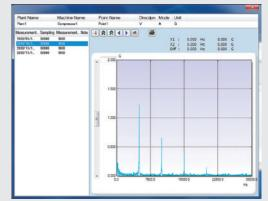
Trend Plot of Over All Value (OA Value) *Simultaneous display of Maximum 6 screens.

▶Features

- Using SQ Lite.
- Data transfer or synchronization between tablet PC and P.C. is easily available
- Measurement Spot Management
- Trend Plot
- Waveform Display
- FFT Analysis Function
- Plots of the measured data can be printed out in Microsoft excel file format.
- FFT data, waveform data are obtained as CSV format output.



Waveform Display Function



FFT Analysis Function

Requirements < Compatible P.C.>

OS	Windows XP SP3, Windows 7
Display resolution	More than 800 ×600 dots
Interface	USB
Software	Microsoft Excel 2010 is necessary to use printer function.

* Equipment Diagnosis Software (Optional) is also available.